6.033 Computer System Engineering Spring 2009

For information about citing these materials or our Terms of Use, visit: http://ocw.mit.edu/terms.

L11: Link and Network layer

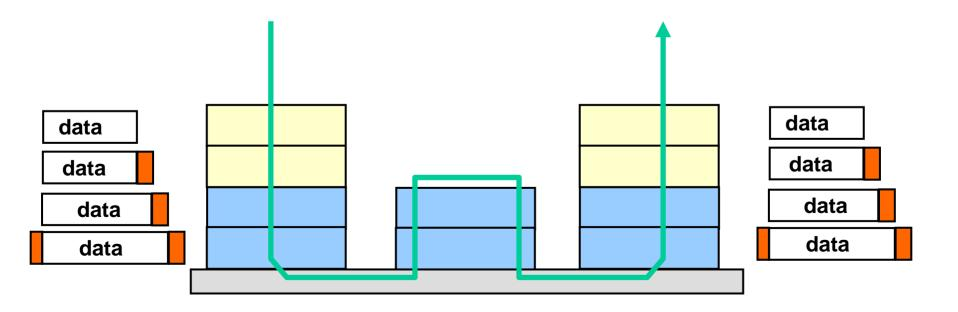
Dina Katabi

Some slides are from lectures by Nick Mckeown, Ion Stoica, Frans Kaashoek, Hari Balakrishnan, Sam Madden, and Robert Morris



Last lecture: layering of protocols

- Each layer adds/strips off its own header
- Each layer may split up higher-level data
- Each layer multiplexes multiple higher layers
- Each layer is (mostly) transparent to higher layers



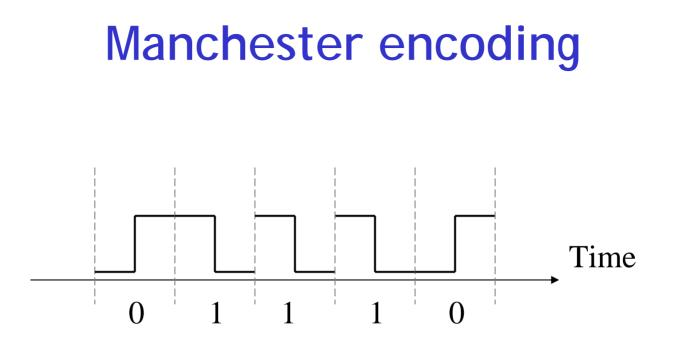


Problem:

Deliver data from one end of the link to the other

Need to address:

- Bits \rightarrow Analog \rightarrow Bits
- Framing
- Errors
- Medium Access Control (The Ethernet Paper)



- Each bit is a transition
- Allows the receiver to sync to the sender's clock

Framing

- Receiver needs to detect the beginning and the end of a frame
- Use special bit-pattern to separate frames
 - E.g., pattern could be 1111111 (7 ones)
- <u>Bit stuffing</u> is used to ensure that a special pattern does not occur in the data
 - If pattern is 1111111 → Whenever the sender sees a sequence of 6 ones in the data, it inserts a zero (reverse this operation at receiver)

Error Handling

- Detection:
 - Use error detection codes, which add some redundancy to allow detecting errors
- When errors are detected
 - Correction:
 - Some codes allow for correction
 - Retransmition:
 - Can have the link layer retransmit the frame (rare)
 - Discard:
 - Most link layers just discard the frame and rely on higher layers to retransmit

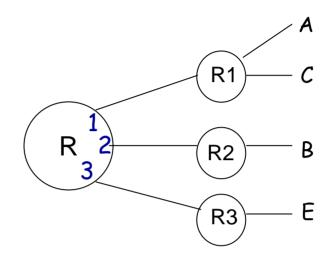
Network Layer:

finds a path to the destination and forwards packets along that path

- Difference between routing and forwarding
 - Routing is finding the path
 - Forwarding is the action of sending the packet to the next-hop toward its destination

Forwarding

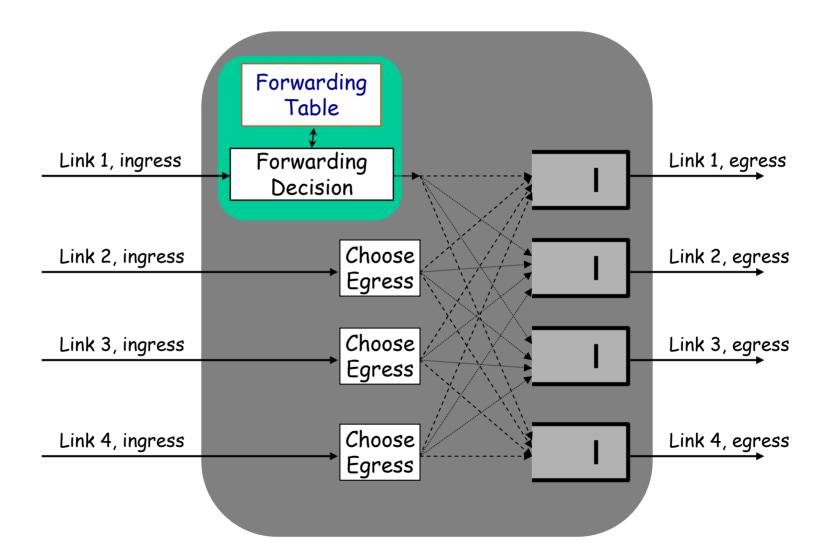
- Each router has a forwarding table
- Forwarding tables are created by a routing protocol



Forwarding table at R

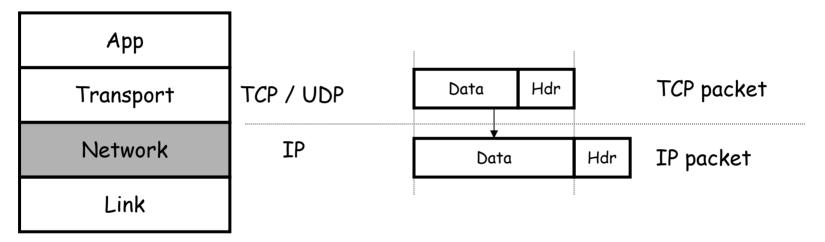
Dst. Addr	Link
A	1
В	2
С	1
E	3

Inside a router

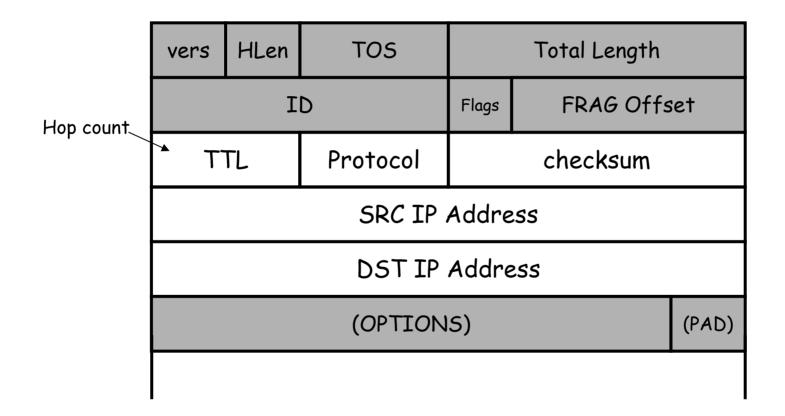


The Internet Protocol (IP)

Protocol Stack



The IP Header

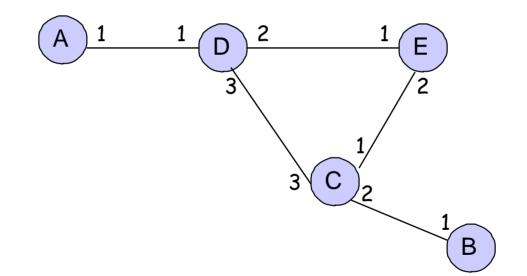


Forwarding an IP Packet

- Lookup packet's DST in forwarding table
 - If known, find the corresponding outgoing link
 - If unknown, drop packet
- Decrement TTL and drop packet if TTL is zero; update header Checksum
- Forward packet to outgoing port
- Transmit packet onto link

The Routing Problem:

• Generate forwarding tables



Goals: No loops, short paths, etc.

Path Vector Routing Protocol

1

D

2

Е

2

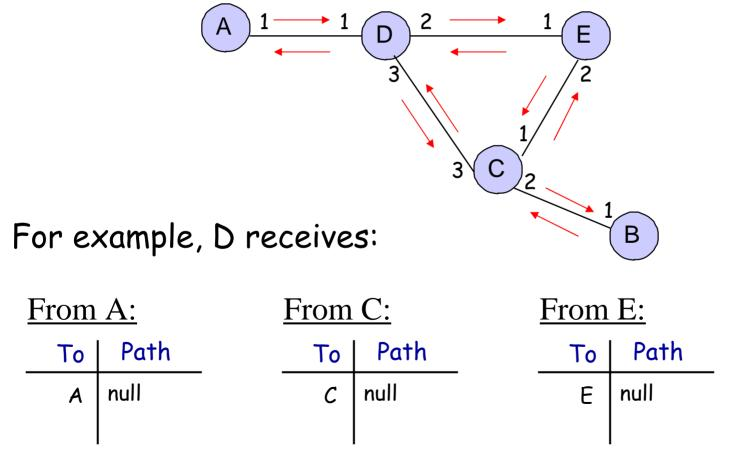
В

- Initialization
 - Each node knows the path to itself

For example, D initializes its paths

Path Vector

- Step 1: Advertisement
 - Each node tells its neighbors its path to each node in the graph



Path Vector

- Step 2: Update Route Info
 - Each node use the advertisements to update its paths

D received: <u>From A:</u>		From C:		From E:			
	To Path		To Path		Το		Path
	A	null	С	null	_	E	null

D updates its paths:

DS	T Link	Path	_	DST	Link	Path
D	End layer	null		D A C E	End layer 1 3 2	null <a> <c> <e></e></c>

<u>Note:</u> At the end of first round, each node has learned all one-hop paths

Path Vector

Periodically repeat Steps 1 & 2

In round 2, D receives:

From A:	From C:	From E:
To Path	To Path	To Path
A null D <d></d>	C null D <d> E <e> B </e></d>	E null D <d> C <c></c></d>

D updates its paths:

DST	Link	Path	 DST	Link	Path
D A C E	End layer 1 3 2	null < A > < C > < E >	D A C E B	End layer 1 3 2 <mark>3</mark>	null <a> <c> <e> <c, b=""></c,></e></c>

<u>Note:</u> At the end of round 2, each node has learned all two-hop paths

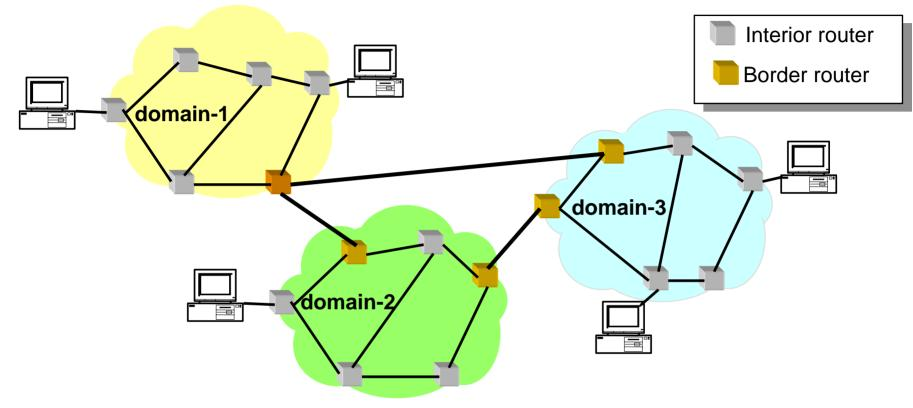
Questions About Path Vector

- How do we avoid permanent loops?
- What happens when a node hears multiple paths to the same destination?
- What happens if the graph changes?

Questions About Path Vector

- How do we ensure no loops?
 - When a node updates its paths, it never accepts a path that has itself
- What happens when a node hears multiple paths to the same destination?
 - It picks the better path (e.g., the shorter number of hops)
- What happens if the graph changes?
 - Algorithm deals well with new links
 - To deal with links that go down, each router should discard any path that a neighbor stops advertising

Hierarchical Routing



- Internet: collection of domains/networks
- Inside a domain: Route over a graph of routers
- Between domains: Route over a graph of domains
- Address consists of "Domain Id", "Node Id"

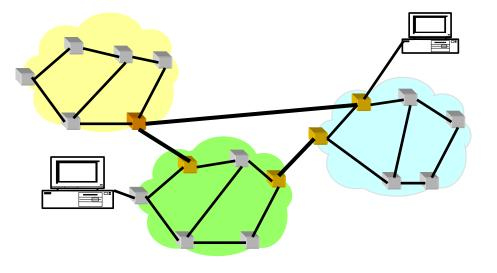
Hierarchical Routing

Advantage

- Scalable
 - Smaller tables
 - Smaller messages
- Delegation
 - Each domain can run its own routing protocol

Disadvantage

- Mobility is difficult
 - Address depends on geographic location
- Sup-optimal paths
 - E.g., in the figure, the shortest path between the two machines should traverse the yellow domain.



Routing: many open issues

- Flat addresses and scalable?
- Routing in multihop WiFi networks?
- Routing in peer-to-peer networks?

• Misconfigurations between domains?