# 6.01 Midterm 2: Spring 2010

Name: Section:

# Enter all answers in the boxes provided.

During the exam you may:

- read any paper that you want to
- use a calculator

You may not

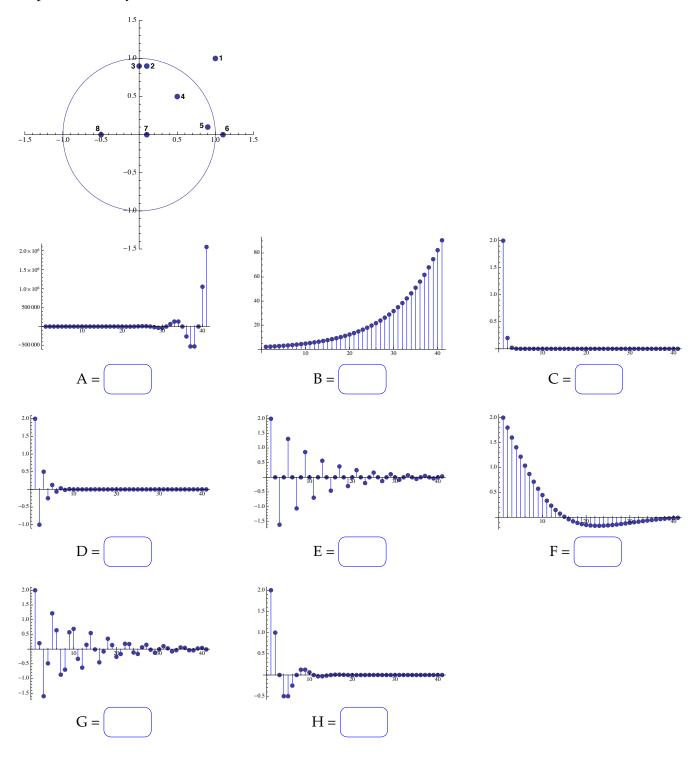
• use a computer, phone or music player

#### For staff use:

1.	/16
2.	/16
3.	/8
4.	/25
5.	/5
6.	/8
7.	/12
8.	/10
total:	/100

# 1 Pole Position (16 points)

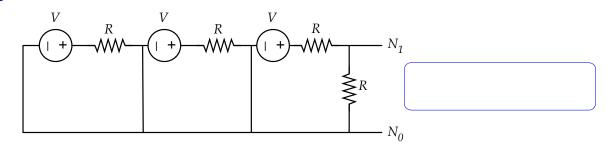
The polar plot shows the dominant pole for several systems. Match each pole to the unit sample response of the system.



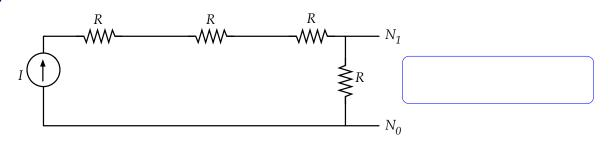
# 2 What's the difference? (16 points)

Assuming the voltage at node  $N_0=0$ , compute the voltage at node  $N_1$  in each of these circuits.

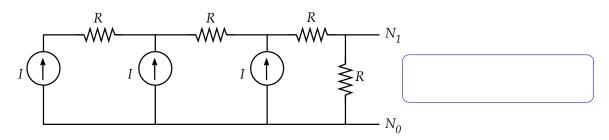
2.1



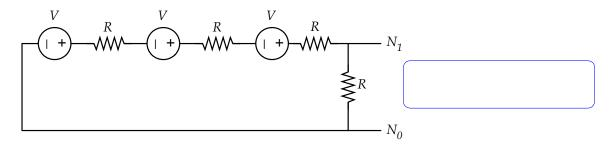
2.2



2.3



2.4



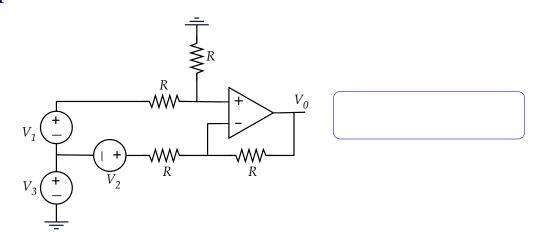
4

Scratch Paper

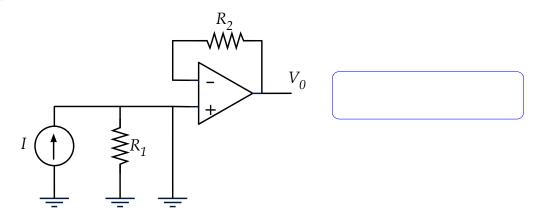
# 3 Op Amps (8 points)

For each of the following circuits, give the output voltage  $V_0$  as a function of the input voltage sources, input current sources, and resistances. Assume the op-amps are ideal.

3.1



3.2

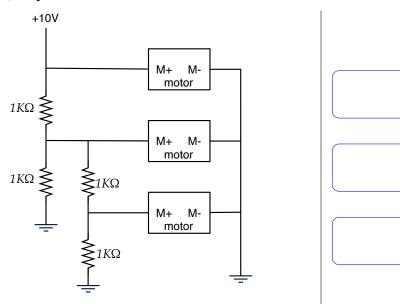


## 4 Motor control (25 points)

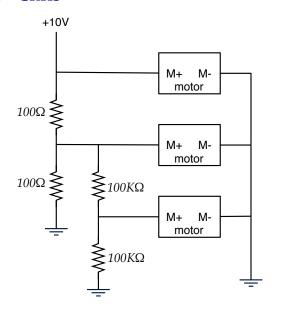
WhizzyLand engineers Kim, Pat, Jody, Chris, and Jamie are trying to design a controller for a display of three dancing robotic mice, using a 10V power supply and three motors. The first is supposed to spin as fast as possible (in one direction only), the second at half of the speed of the first, and the third at half of the speed of the second.


Each engineer has come up with a design, as shown below. Assume the motors have a resistance of approximately  $5\Omega$  and that rotational speed is proportional to voltage. For each design, indicate the voltage across each of the motors. Your answer only needs to be within 0.5V of the correct answer.

#### **4.1 Jody**

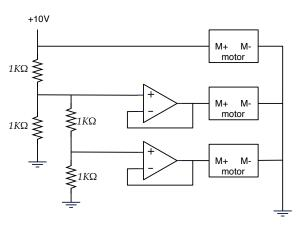



## 4.2 Chris





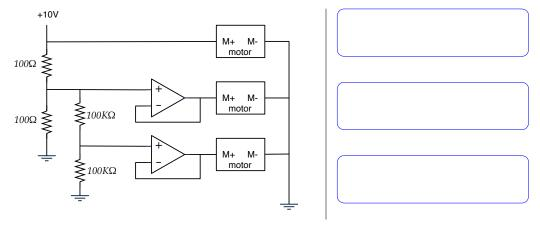
## 4.3 Pat



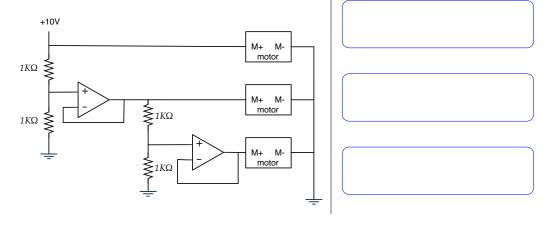


8

#### 4.4 Kim

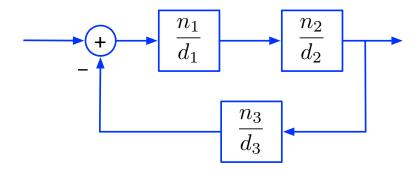


# 4.5 Jamie



Scratch Paper

# 5 Composition (5 points)



Write an expression for the system function for this whole system, in terms of  $n_1$ ,  $d_1$ ,  $n_2$ ,  $d_2$ ,  $n_3$ ,  $d_3$ , which are the numerator and denominator polynomials of the system function for each of the component systems.



#### 6 OOP (6 points)

If a procedure has no side effects but may be used multiple times, then a convenient concept for efficiency is called memoization – we keep track of whether the procedure has previously been called with a particular argument, and the value computed at that time. If it has already been computed, we just return the saved value, otherwise we do the computation, store away the value for future use, and return the value.

Here is an object oriented approach for memoization, with one piece missing. We assume that proc, the procedure to be "memoized", has a single argument.

```
class Memo:
    def __init__(self, proc):
        self.proc = proc
        self.history = {}
    def val(self,arg):
        if arg in self.history:
            print 'found', arg, 'in history'
        return self.history[arg]
    else:
        # YOUR ANSWER HERE
```

An example usage would be

```
>>> def sq(x): return x*x
>>> test = Memo(sq)
>>> test.val(2)
4
>>> test.val(3)
9
>>> test.val(3)
found 3 in history
9
>>> test.val(8)
64
>>> test.val(5)
25
>>> test.history
{8: 64, 2: 4, 3: 9, 5: 25}
```

The approach above works with any procedure of one argument that does not have side-effer However, if we know that the procedure has some additional structure, we can be even not efficient. Assume we know that our procedure takes a single number as an argument and that procedure is <b>even</b> , that is, proc(arg) == proc(-arg). Examples of even procedures are a math.cos and sq as defined above.
Write a definition for the MemoEven class. Your solution must use inheritance, and ensure there is a val method defined. Do not change the definition of Memo or repeat any of the cocontains.

## 7 Red vs Blue (12 points)

Let's build a voting tabulator for the national elections (except that we're going to assume that there are only 4 states). The definitions below initialize the instance and allow us to enter votes, by state, for each candidate.

We're going to keep the votes data in the dictionary stateVotes. There is an entry in stateVotes for each state. The value stored for a state is itself a dictionary that stores the votes from that state for each candidate. A simple example, for two states ('MA' and 'TX') and two candidates, 'O' and 'M', would be:

#### 7.1

Write a method for the Votes class, called popularVotesTotal, that computes the total number of votes for a candidate, across all states.

- Use a list comprehension, not a for loop.
- Use the Python sum procedure, which takes a list of numbers as input and returns the sum.

_		
7	_	Z

Write a method for the Votes class, called stateWinner, that computes the winner for a state, that is, the candidate with the most votes in that state.

Use the procedure argmaxDict(d), which is called with a dictionary d and returns the key in d whose associated value is highest.

#### 7.3

Write a method for the Votes class, called statesWon, that takes a candidate as an argument and returns a list of the states that candidate won. Use the stateWinner method you just implemented.

mented.		

7	1	ı
/	4	ŀ

Write a method for the	Votes class, called v	winnerOfMostSta	ites, that return	s the cand	didate t	hat
won the most states.	Use the statesWon	method you just	implemented.	For full	credit,	use
util.argmax.						

If 1 is a	list	of i	tems	and	f	is a	1 ]	procedure	that	maps	an	item	into	a	numeric	score,	then
util.ar	gmax	(1,	f) re	eturn	s tl	he e	le	ment of 1	that h	nas the	hig	hest s	core.				

## 8 Balanced Machine (10 points)

Write a state machine that counts the depth of nesting of parens in a string. It takes a character from the string as input and outputs an integer, indicating how many unmatched open parens there are (on or) before this character or None if the parens are unbalanced. Note that once the parens become unbalanced, all future outputs will be None. Here are some examples:

```
>>> bp = BalancedParens()
>>> bp.transduce('(ab (c (d (e)) f))')
[1, 1, 1, 1, 2, 2, 2, 3, 3, 3, 4, 4, 3, 2, 2, 2, 1, 0]
>>> bp.transduce('(()) ((())) ()(()')
[1, 2, 1, 0, 0, 0, 1, 2, 3, 2, 1, 0, 0, 0, 1, 0, 1, 0, 1, 0]
>>> bp.transduce('(())) ()(()')
[1, 2, 1, 0, None, None, None, None, None, None, None, None, None]
```

Your state machine should be a subclass of sm.SM.

MIT OpenCourseWar	е
http://ocw.mit.edu	

6.01SC Introduction to Electrical Engineering and Computer Science Spring 2011

For information about citing these materials or our Terms of Use, visit: http://ocw.mit.edu/terms.